## **1- ACCESSORIES FEEL AND LOOK**

#### Please check the accessories on the table and on the countertop





Now kindly compare them with the accessories in the upcoming pages, do they look real? Especially the bottle, cup of coffee, cheese, bowl, vegetables




https://archicgi.com/portfolio-item/high-quality-architectural-renderings/



## **2- LIGHTING**

The ceiling color is white and the floor is grey (already sent a picture of flooring), the lighting doesn't show the difference between both colors



Now please take a close look of the lighting and shadow on the wood flooring in the upcoming picture

Also tale a look to the effect of lighting and shadow on the front wall and the wall on your right where you can see tree outside





https://archicgi.com/portfolio-item/photorealistic-rendering-kitchen/

## **3- FINISHING**

The positioning of the oven + microwave from left and right side is wrong. Also these items doesn't look real




#### Now please check the positioning and finishing of the oven in this pic



# Both frames should be on the same level




#### Please check the skirting finishing it doesn't look realistic



# Now check these 2 pics showing the effect , the color and shadow





### **4- COLORS**

It looks fake because of the high contrast and the uniformity of colors. You can't find a mass of black everywhere in real life.







Now please check the black color in this picture. It is the same product used in wall unit. Also check the lightning and the wall




### **5- WIDE ANGLE**

# The wide angle should start from the table on the left till the end of the bar on the right



# Make the rendering angle wider to see the wine cooler and fridge with table in the same angle



# Rendering Quality of wine cooler and fridge r similar to this one



# **5- YOUR SUGGESTIONS**

Would you advise to make any changment that will affect positively the final result and make it alive?