


THE PRICE of FAME




LET'S SPEAK ABOUT FAMOUSE PEOPLE

• UNIT10 (ENTERPRISE 1-6TH GRADE)



Учитель английского языка МБОУ г.Мурманска гимназии № 2 Бирюлина А.А.







Look at the definition of the word FAMOUS

 Famous – a person or a place known about by many people in many places.

And study the examples

- a famous actor
- Many famous people have stayed in the hotel.
- The Eiffel Tower is a famous landmark
- What examples with the word Famous can you give?

WHAT FAMOUS PEOPLE DO YOU KNOW?

 Look at the pictures and answer the questions



WHAT IS HIS NAME?

- Elvis Presley
- Johann Strauss
- John F.Kennedy

WHAT IS HE FAMOUS FOR?

He was

- a president
- a ballet dancer
 - a composer




WHAT IS HER NAME?

- Elizaberth II
 - Diana
- Marie Curie

WHAT IS SHE FAMOUS FOR?

She was

- a queen
- a princess
- a scientist



WHAT IS HIS NAME?

- Elvis Presley
- Johann Strauss
- John F.Kennedy

WHAT IS HE FAMOUS FOR?

He was

- a president
- a ballet dancer
 - a composer



WHAT IS HER NAME?

- Elizaberth II
- Elizaberth I
 - Diana

WHAT IS SHE FAMOUS FOR?

She is

- a queen
- a princess
- a scientist



WHAT IS HIS NAME?

- Elvis Presley
- John F.Kennedy
- Rudolf Nureyev

WHAT IS HE FAMOUS FOR?

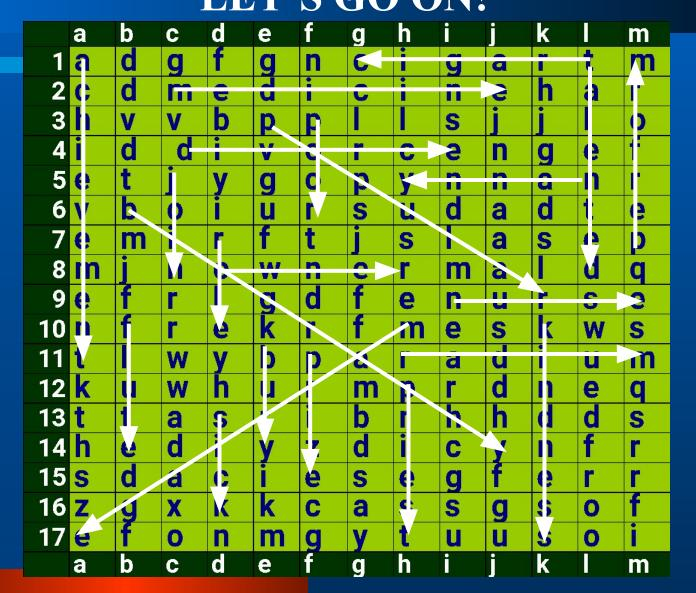
He was

- a ballet dancer
 - a composer
 - a singer

Can you speak about famous people?

- If you speak about life of any famous person you need some words.
- Do you know them?
- Some words are hidden. Find them and name the letter and number which begin and finish the words.
- If you are right you will find the words

биография; разводиться; достижение; флейта; хоронить; доброта; женитьба; няня; медсестра; владелец; показывать; популярный; священник; радий; роль; приз; больной; талантпивый; трагичный; бедный; медицина; вступать;



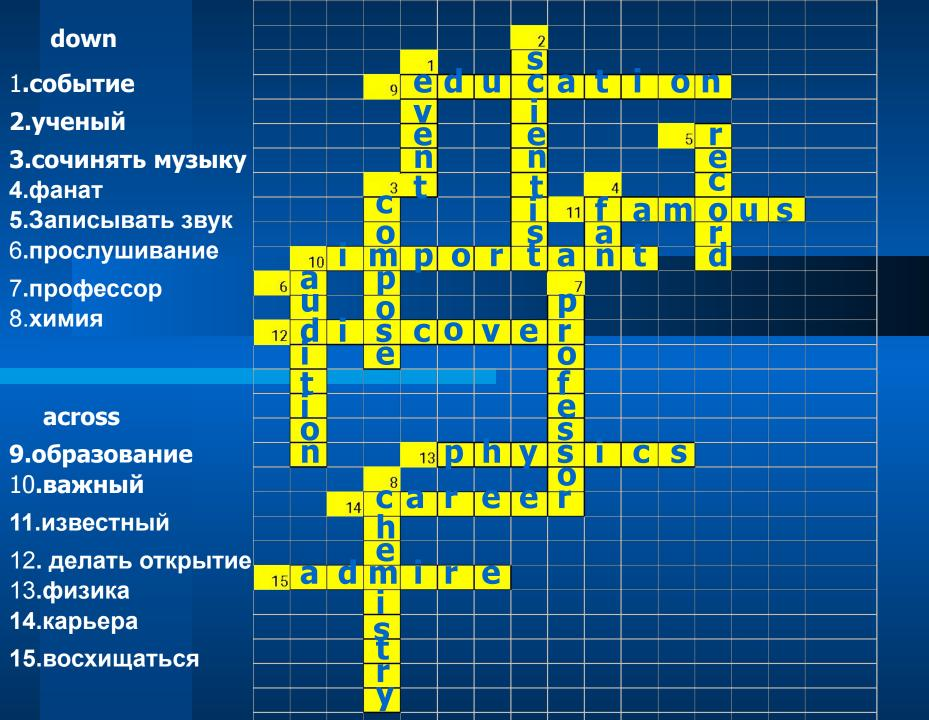
WHAT ARE THEY FAMOUS FOR?

- Let's do the crossword
- Read the Russian word and pronounce its English equivalent.
- Spell letter by letter and fill the crossword

BUT NOW REFRESH THE ENGLISH ALPHABET LETTER BY LETTER.

PRONOUNCE THE LETTERS AND YOU'LL SEE THEM ON THE SCREEN





Источники информации

- 1.Учебник английского языка Enterprise1 , Virginia Evans,Unit 10
- 2.Коллекция картинок Microsoft

http://office.microsoft.com/ru-ru/clipart/FX101321031049.aspx?pid=CL100570201 049

- 3." http://nova.rambler.ru/pictures
- 4. Power Point
- 5.Excel (составление кроссворда)
- 6. http://www.funbrain.com/detect/index. (игра Найди слово-)

Материал скачан с сайта Интернет-сообщества учителей http://pedsovet.su/

Тысячи материалов для учителей на нашем сайте!