





THE FALL 2016 COLLECTION IS ABOUT QUALITY OF LIFE - THE THINGS THAT ARE IMPORTANT TO US. QUALITY TIME, SPACE, BEING WITH FRIENDS AND FAMILY, GOOD FOOD AND GOOD HEALTH.

IT'S THE EPITOME
OF THE CALIFORNIA DREAM.

GRAB YOURSELF A GOOD CUP OF COFFEE, TAKE A DEEP BREATH OF FRESH MOUNTAIN AIR.

WELCOME TO THE GOOD LIFE

THE LEVI'S PRODUCT TEAM

COLOURSTORIES H216









DELIVERY 1
GOOD LIFE

DELIVERY 2 COFFEE IN THE MOUNTAIN



DELIVERY 3 STARRY NIGHT

FW 16 BIG BETS WOMEN

LEVI STRAUSS & CO.

ICONS_501 FAMILY

LEAD WITH THE 501CT

- Most commercial fit
- Deliver Best of Red Tab Expression through elevation of fabric and details

NEW! 505 C: ICONIC JEANSWEAR LOOK

- An easy fit-heritage inspired slim/straight leg
- Address the return to authenticity

501 SELVEDGE AS OUR MOST ICONIC FIT

- •Keep a strategic investment in 501 For the ultimate levi's fan
- Offer it in a true authentic L&F that addresses vintage revival

WEDGIE FOR A VINTAGE L&F

Most progressive fit in the portfolio

DRIVE NEWNESS THROUGH NEW FABRICATIONS & DETAILS

- •Authentic look and feel with additional comfort thru STF Stretch
- •Strong investment in terms of seasonal newness

HIGHER SEASONAL INVESTMENT IN OVERALLS MAINTAIN SHORTS/SKIRTS









501 CT MEASUREMENTS





Key updates:

- •H216 update / Soft transition
- •D0 H216 CS will not be in correct fit, mainline CS will be correct.
- •Slimmed through the thigh, which will give a slimmed out leg wearing experience, through to the leg opening.
- •Overall the slimming of the leg has been reflected in the pattern, not in the measurements.
- •Each region will receive a fit correct sample in size 26.

PC5	Style Name	Waist	Low hip / Seat	Thigh	Knee	Leg opening / Bottom	Inseam	F Rise
Non Stretch	501 CT	33	40	22 1/4	15 3/4	13 1/2	28	9 5/8
Stretch	501 CT	32 1/2	39 1/2	22 1/4	15 3/4	13 1/2	28	9 5/8

501 MEASUREMENTS







Key Measurements:

•Front rise: 10 1/8", Back rise: 14 1/8"

•Knee: 15 ¾", Leg opening: 14", Inseam: 32"

Key Characteristics:

•The 501® Original Fit jean got updated in H116 to look more vintage inspired with a higher rise, lengthened fly, and slightly slimmer thigh

- •Back pockets are larger and back riser is also adjusted
- •Will ship unrolled

PC5	Style Name	Waist	Low hip / Seat	Thigh	Knee	Leg opening / Bottom	Inseam	F Rise
	501	31 3/4	39	22 1/4	15 3/4	14	32	10 1/8

WEDGIE MEASUREMENTS







Key Measurements:

•Front rise: 11 1/8"

•Knee: 15 7/8", Leg opening: 12 1/8", Inseam: 28"

Key Characteristics:

- •Based on vintage 505's
- •Built around the 'awkwardness' of how a vintage jean fits when it is super tight on your butt
- •Enhances and accents your waist & butt
- •High rise, tight through the seat with slight tapered leg

PC5	Style Name	Waist	Low hip / Seat	Thigh	Knee	Leg opening / Bottom	Inseam	F Rise
	WEDGIE	30 1/4	38 1/4	22 1/4	15 7/8	12 1/8	28	11 1/8

505C MEASUREMENTS





Key Characteristics:

- Authentic 5 pocket look and feel
- •Zip fly proposal vs 501
- •Silhouette:
 - Girlfriend jean
 - Perfect slim/straight silhouette
 - To address shift towards more straighter and wider silhouettes in Fashion

PC5	Style Name	Waist	Low hip / Seat	Thigh	Knee	Leg opening / Bottom	Inseam	F Rise
STRETCH	505C	29	37 1/2	20 1/2	14 1/2	13	32	9 3/4

^{*} Non-Stretch 505 C measurements are still pending. TBC

505 C MEASUREMENTS



	505 C	501	DIFF	501CT	DIFF	WEDGIE	DIFF	712	DIFF
WAIST	29	31 3/4	-2 3/4	33	-4	30 1/4	1 1/4	27 1/2	1 1/2
SEAT	37 1/2	39	-1 1/2	40	-2 1/2	38 1/4	-3/4		
THIGH	20 1/2	22 1/4	-1 3/4	22 1/4	-1 3/4	22 1/4	-1 3/4		
KNEE	14 1/2	15 3/4	-1 1/4	15 3/4	-1 1/4	15 7/8	-1 3/8	14 1/2	
воттом	13	14	-1	13 1/2	-1/2	12 1/2	-1/2	13	
INSEAM	32	32	"	28	-4	28	-4	32	=
F RISE	9 3/4	10 1/8	-3/8	9 5/8	+1/8	11 1/8	- 1 1/8	8 1/2	+1 1/4

PC5	Style Name	Waist	Low hip / Seat	Thigh	Knee	Leg opening / Bottom	Inseam	F Rise
STRETCH	505C	29	37 1/2	20 1/2	14 1/2	13	32	9 3/4

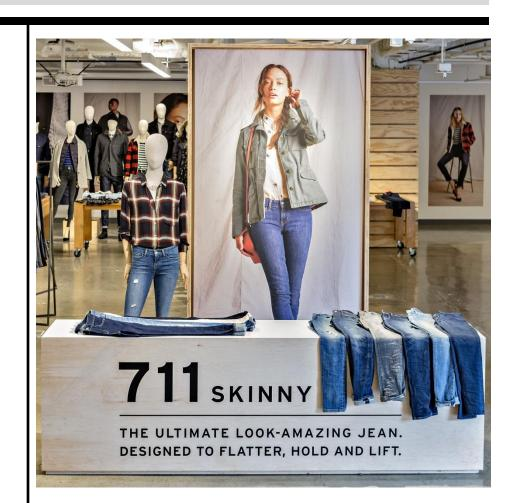
LOT 700

OPTIMIZE THE CORE

- Expand on authentic stretch fabrics across Lot 700
- •Launch 95% stretch innovation fabric at better price point in Super Skinny to drive +25% revenue growth in category
- •Invest in skinny family through innovation & differentiation
- •Create clear POV for each skinny to reduce overlap and maximize seasonal growth opportunities

EXPAND BEYOND THE CORE

- Pinnacle expression of denim leadership & latest innovations to elevate brand equity
- •Thru premium fabrications and high impact finishes in combination with selvedge
- •Drive incremental growth in all regions



TOPS H216 - BE CONSISTENT

- 1. CONTINUE TO DRIVE AND GROW OUR ESSENTIALS (50%)
- 2. ELEVATE THE PRODUCT AT ALL PRICEPOINTS
- 3. RELAUNCHING THE CORE
- 4. CONTINUE TO DELIVER FEMINITY
- 5. WARM WARMER WARMEST










WARMER





WARMEST

FW 16 BIG BETS MEN

LEVI STRAUSS & CO.

SLIM

505 TMC SLIM STRAIGHT – Sharp point to drive energy in our slim offer for the leading consumer. 512 TM SLIM TAPER – The tapered brother to the 511 TM. Slim with a narrow leg. Our new volume driving fit. 511 TM SLIM – An Icon since right now and our topline marketing message. This is the BIG BET for the season.








PERFORMANCE INNOVATION

501[®] STRETCH



THE EVOLUTION OF AN ICON.
THE ULTIMATE DO-IT-ALL JEAN.

PERFORMANCE STRONG & STRETCH



PERFORMANCE FABRICS IN TIMELESS LEVI'S FITS.

COMMUTER



THE PINNACLE OF COMSUMER INNOCATION.



THE 501CT - UPDATE

	CURRENT	UPDATED	DIFF		ORIGINAL 501	DIFF
	501CT	501CT	3		01110111112	5
WAIST	34 1/4	33 1/4	7		33 ½	+1/4
SEAT	43	41 3/4	-1 1/4		42 3/4	+1
THIGH	23 3/4	22 3/4	-1		23	+1/4
KNEE	17 1/4	16 1/2	- 3/4		17	+1/2
воттом	13 3/4	13 3/4	0		16	+2 1/4
INSEAM	31	31	0		32	+1
F RISE	12	CURREN	T-501	СТ	11 1/4	-1/4
B RISE	15 1/2	15	- 1/2		14 1/2	-1/2
BALANCE	SIDE	SIDE		A	SIDE	

KEY LEARNINGS:

- **1.**The CURRENT 501® CT was being sized down by Consumers. The new fit top block is now closer to Original 501®.
- 2.UPDATE TO THE FIT, CREATE NEW PC5

UPDATED 501CT







THE 512 LAUNCH

	CURRENT 511	NEW 512	DIFF
WAIST	33 1/2	33 1/2	0
SEAT	40 1/2	41 1/2	+1
THIGH	22 3/4	22 3/4	0
KNEE	16 1/4	15 3/4	-1/2
воттом	14 1/2	12 3/4	-1 1/2
INSEAM	32	31	-1
F RISE	10 1/8	10 3/4	+5/8
B RISE	14	14 3/4	+3/4
BALANCE	CENTER	SIDE	SIDE

	520 size 30	NEW 512	DIFF
WAIST	33 1/2	33 1/2	0
SEAT	41	41 1/2	+1/2
THIGH	22 1/2	22 3/4	+1/4
KNEE	15 1/2	15 3/4	+1/4
воттом	12 1/2	12 3/4	+1/4
INSEAM	31	31	0
F RISE	10 3/4	10 3/4	0
B RISE	14 3/4	14 3/4	0
BALANCE	SIDE	SIDE	

KEY LEARNINGS 511:

- **1.**511 very relevant and very positive response especially to the fit of the Top Block.
- 2. Consumers were asking for a top block similar to 511, but with a greater taper to the leg opening.

512 FIT PROFILE:

- **1.**511 SLIM is the new standard.
- 2. Taper's can be super commercial
- **3.**Consumers are looking for different takes on the slim aesthetic.
- **4.**Capitalize on 511 success with a slim taper

KEY LEARNINGS 520:

- 1.No Consumer in any Region wore the 520 as it was originally intended
- **2.**Most consumers sized down by 2 sizes
- 3. Opportunity to expand the look achieved by downsizing the 520

NEW 512







THE 512 LAUNCH







CURRENT 511







CURRENT 520







505C LAUNCH

	CURRENT 511	NEW 505C	DIFF	
WAIST	33 1/2	33	-1/2	
SEAT	40 1/2	41 1/2	+1	
THIGH	22 3/4	22 1/2	-1/4	
KNEE	16 1/4	15 1/2	-3/4	
воттом	14 1/2	14	-1/2	
INSEAM	32	32	0	
F RISE	10 1/8	10 3/4	+5/8	
B RISE	14	15 1/4	+1 1/4	
BALANCE	CENTER	SIDE	SIDE	

505C FIT PROFILE:

- 1.511 SLIM is the new standard.
- **2.**Consumers are looking for different takes on the slim aesthetic.
- **3.**Vintage rock inspired slim drainpipe fit.
- **4.**Progressive Consumer.

KEY LEARNINGS:

- **1.**Stretch was a great add to the 505C as Consumers were looking for additional Comfort
- **2.**LAUNCHING THE 505C IN STRETCH & NON STRETCH as a SLIM

CURRENT 511







NEW 505C







SKINNY FAMILY – 510 UPDATE

	CURRENT 510	UPDATED 510	Diff	CURRENT 519	Diff
WAIST	33 3/4	33 3/4	0	32 1/2	-1 1/4
SEAT	39 1/4	39 1/4	0	37 1/2	-13/4
THIGH	21 1/2	21 1/2	0	20 1/4	-1 1/4
KNEE	15 1/4	15 1/4	0	14 1/4	-1
воттом	13 1/2	13	- 1/2	12 1/4	- 3/4
INSEAM	31	31	0	31	0
F RISE	11 1/2	11	- 1/2	10 1/8	- 7/8
B RISE	15 1/4	15	- 1/4	14 1/2	- 1/2
BALANCE	SIDE	SIDE		SIDE	

KEY LEARNINGS 510:

- **1.**Consistent feedback was rise was slightly too high and leg opening could be tighter
- **2.**UPDATE THE 510
 - 1. Slightly Lower Rise
 - 2. Slightly tighter leg opening

KEY LEARNINGS 519:

- **1.**519 had an Excellent reception & being able to offer something tighter than the 510 was Crucial
- **2.**Enough difference to have both the 510 & 519 in the Global Fit Offer
- 3.HOW BIG IS BIG WITH THE 519

CURRENT 510







UPDATED 510







