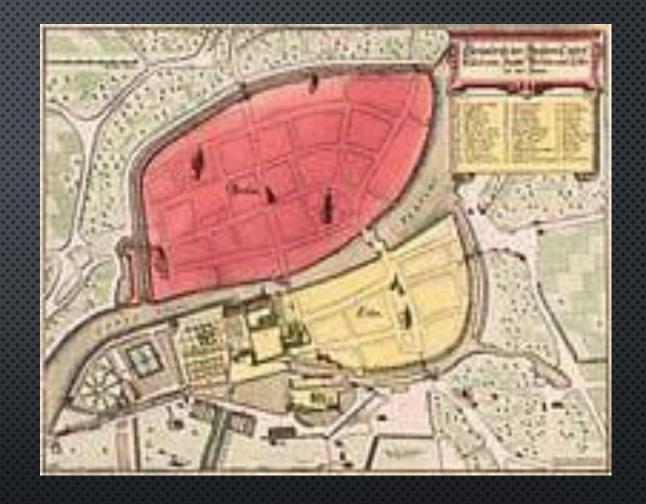
MODERN CITIES BERLIN






• The year 1237 is considered the official founding date of Berlin[12]. The city originated from the paired urban settlement of Berlin - Kelln[13]. Kelln was located on an island on the River Spree, and Berlin was opposite it, on the eastern shore. Kelln was first mentioned in documents in 1237 (28.10), Berlin - in 1244 (26.01). In 1307, both cities were united and a common town hall was built.








The Berlin metropolitan area is home to 3,980,837 people (August 1, 2017) on an area of 891.85 km2. The population density in the city is 4463 people per square kilometer.







THE MAJORITY OF BELIEVERS ARE LUTHERANS, THE LARGEST LUTHERAN **DENOMINATION IS** THE EVANGELICAL CHURCH OF BERLIN-BRANDENBU RG-SILESIAN UPPER LUSATIA



Berlin is a major transport hub; a network of canals connects the city with the rivers Elbe and Oder. Berlin has a complex and diverse transport infrastructure.









