## your Motivation Letter

And how to LIVE UP to those expectations



## Cases when you need to write

I University Applicatio

II Scholarship Applica

III Internship Application

IV Job Application



TOWN/CIN & Z)





UNIVERSITY

APPLICATION FORM

#### ATTENTION!

- "Statement of Purpose" is meant to focus on the purpose of your intended studies. "Purpose" = goals, plans, and actions taken as a result of the completion of your studies. In other words what do you plan to do in your studies and most importantly afterward. So you should link the intended studies with career goals be they professional in industry or in academia.
- "Letter of Motivation" one must assume that the reader is more interested in "why": why come here and study this? This phrasing predisposes a more complex answer. What is your interest and what motivated you to want to do this?



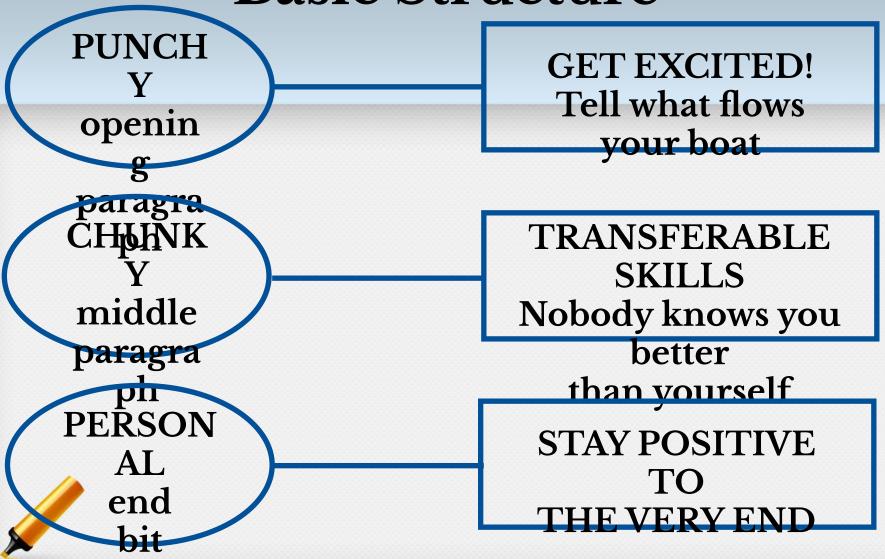
"Personal Statement" - really just gives the applicant an opportunity to say whatever they want in regard to their application for admission. In that way the applicant can

#### General Advice



- 1. The earlier the better. The letter of motivation is a crucial document in your application. Never try to write it down in one evening.
- 2. Average is not enough. Your motivation letter has to be different than that of others. So don't copy your motivation letter from others.
- 3. *Stick to the point*. Be as concrete as possible. Leave flowery language to poets.
- 4. **Don't let your motivation letter and your CV "echo".** Don't list all the items of your CV in the motivation letter.
- 5 Don't exaggerate. Make sure that you don't mention new items which are not mentioned in your CV.

#### **Basic Structure**



### Tricks of Organization

I <u>A "hook" that demonstrates your passion for the field</u>

II Segué to your background in the field


III <u>Description of your academic background in the field</u> (Specific classes you have taken + professors)

IV Extracurricular activities in the field

V <u>Publications or other professional</u> accomplishments in the field

VI Explanation of why you have chosen the specific grad school (one or two professors in that school and what you know of and appreciate about their work + Specific features of the grad program which attract you)

#### **Definite NOes**



- 1. NO to general and boring starters.
- 2. NO to clichés.
- 3. NO to breaking rules.
- 4. NO to arrogance.
- 5. NO to words 'things', 'stuff', 'aspects' and so on.

#### **PUNCHY STARTERS**

I WORK EXPERIENCE

II ACADEMIC BACKGROUND


III NEWS on the matter

IV <u>Sentence or question that SUMMARIZES THE PROGRAMME</u>


V Anything that shows your COMMITMENT TO THE FIELD

## Rules of using QUOTES:

- 1. NEVER open with a quote with no mentioning of it again.
- 2. ALWAYS check the quotation so it's 100% accurate.



ote yourself as an example



# To check before sending your letter....

- Did I mention clearly the programme I want to apply for?
- Did I motivate clearly why I'm applying?
- Did I mention why I fit this place?
- Am I as concrete as possible with the examples where relevant?
- Did I give an impression of who I am?
- Did I check my letter for errors?
- Did I have my letter proofread?

#### VEEERY USEFUL LINKS

- https://www.youtube.com/watch?v=5jQ3MJgdkJY
- http://www.uni.edu/~gotera/gradapp/stmtpurpose.ht
  m
- https://teamup.com/ks3b72ce4ac6f9c6bd/





# Thank your or your attention!

And keep in mind that your letter of motivation may be discussed with you during pre-selection interviews!

