Drilling rig and hoisting system

Made by: Sharafatdin Yessirkepov

Outline

Today

- Introduction
- Drilling rig system
- Hoisting system
- Exercises

Tomorrow

- Circulating and driving system
- Drilling cost
- Drilling completion
- Exercises
- Assignments

Introduction

Drilling engineering is a big subject because it has many topics to talk about. The basics of drilling engineering deals with surface equipment such as drilling rig power, hoisting and mud circulation system

Connecting the drill pipes

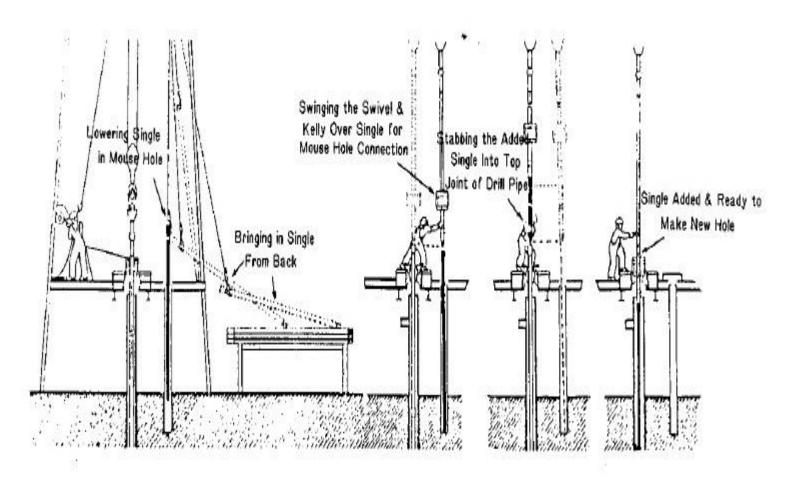


Fig. 1.14 - Making a connection. 12

Relieving the pipes

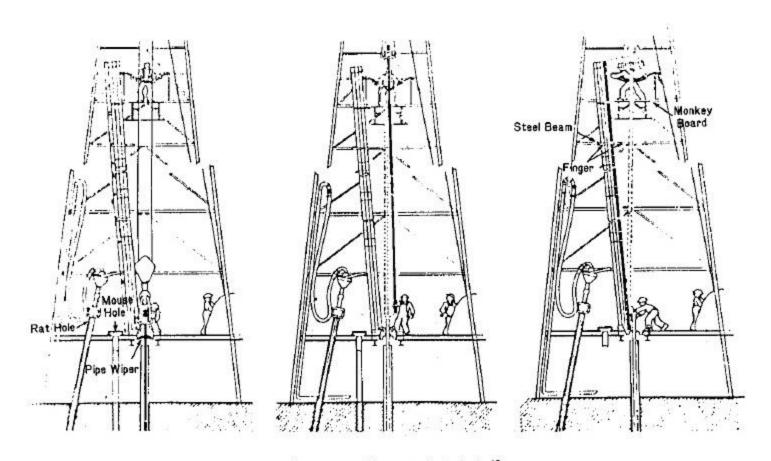


Fig. 1.15 - Pulling out of the hole. 12

Drilling rig hoisting system

8

APPLIED DRILLING ENGINEERING

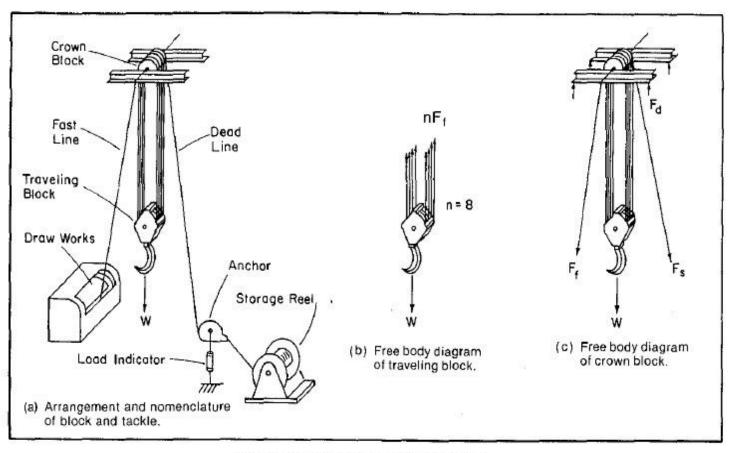
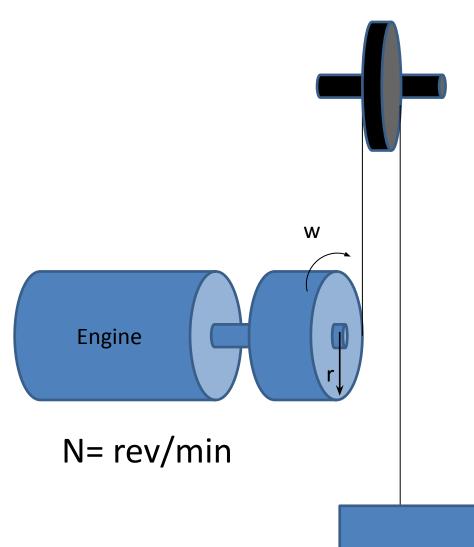


Fig. 1.16 - Schematic of block and tackle.



P= w*T =
$$(2\pi N)*(Fr) = 2\pi rNF$$

$$v = 2\pi rN$$

$$P = F*d/t = 2\pi rN F$$

F

Drilling rig hoisting system

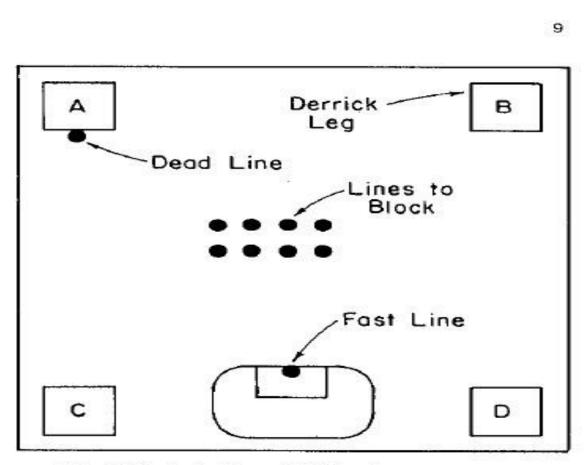


Fig. 1.17 - Projection of drilling lines on rig floor.

Measurement of rope diameter

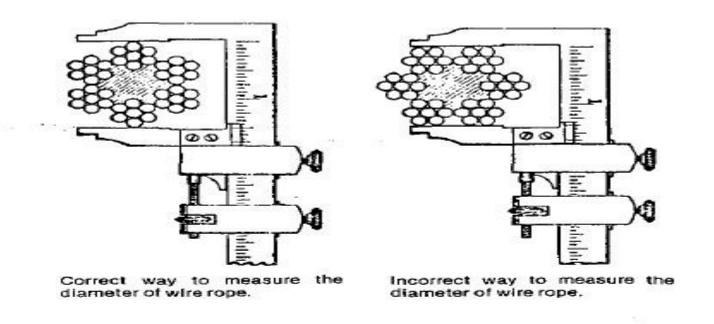


Fig. 1.18 - Measurement of wire rope diameter.7

Problem 1

The output torque of the diesel engine is 3.5 kN*m and the engine's shaft speed is 1000rpm. Determine the output power and total efficiency of the engine, when the fuel consumption rate is 100 l/hr

Problem 2.

The total load of the rig hoist is 20 kN. The highest input power of the block and tackle system's input from the draw work is 1 kW. 6 lines connect the crown block to travelling block.

- Find: 1) fast line's static tension;
- 2) highest hook power;
- 3) highest hoisting speed;
- 4) the actual derrick load;
- 5) highest equivalent derrick load;
- 6) Efficiency factor of the drilling rig