


## **Education: Learning Styles**



### **Lesson Plan**

- Present Progressive Verbs
- Spelling the –ing form
- Negative Present Progressive Verbs



Copyright © 2007 by Thomson Heinle, a part of The Thomson Corporation.

All rights reserved.





### **Grammar in Content**

#### Read about Nina.



Hi, Lisha! Yeah, I am at home now. I am drawing. It's for art class... Oh, yes. You are hearing my music. I like to work with music on...

It is snowing outside?
Aweşome! I love snow!



# Present Progressive Verbs: Affirmative



### Complete the chart.

#### What about Contractions?

Subject	be		Contraction		
ı	am	thinking	l'm		thinking
He She It	is	drawing	He's She's It's		drawing
You* We They	are	listening to music	You're We're They're		listening to music

<sup>\*</sup>You is either singular or plural.



# **Present Progressive: Affirmative**

### Complete the chart.

Subject	be		Contraction	
1	am	thinking.	ľm	thinking.
He She It	is	drawing.	He's She's It's	drawing.
You* We They	are	listening to music.	You're We're They're	listening to music.

<sup>\*</sup>You is either singular or plural.



### **Notes**

Use the present progressive to talk about things that are happening right now.

You can use *it* with the present progressive to talk about the weather. *It is raining. It is snowing.* 

To form the present progressive, add *-ing* to the end of most verbs. Verbs with special spellings will be covered later in the lesson. *They are teaching. He is looking.* 



# Spelling Verbs in the –ing Form

### Look at the chart.

Base form	-ing form	Rules for most verbs:				
work eat	work <b>ing</b> eat <b>ing</b>	Add –ing.				
live write	liv <b>ing</b> writ <b>ing</b>	For verbs ending in a consonant + e:  Drop the e and add –ing.  (Do not double the consonant: Writting)				
sit plan	sitt <b>ing</b> plann <b>ing</b>	For verbs that end in one vowel and one consonant: Double the consonant and add –ing.				
say sleep listen think	say <b>ing</b> sleep <b>ing</b> listen <b>ing</b> think <b>ing</b>	Do not double the last consonant before —ing when the verb: ends in w, x, or y. ends in two vowels and one consonant. has more than one syllable (when first syllable is stressed). ends in two or more consonants.				

## **Exercise A**



# Raise your hand if the statement is in the present progressive tense.

- 1. I am read.
- 2. He is listenning to music.
- 3. You look at the teacher.
- 4. They are siting.

- **Answers:**
- 1. am reading
- 2. listening (one *n*)
- 3. not present progressive are looking
- 4. si<u>tt</u>ing (two *t* s)



## **Grammar in Content**



### Read about Alessandra and Tina.



Hey, Tina! What are you up to?
Are you studying right

No, I am not studying. I am shopping.

You aren't studying, are you?

Oh, no. We're not studying. We are eating. Talk to you later!

Alright. Goodbye!



# **Negative Present Progressive**

### Complete the chart.

And what about Negative Contractions?

Subjec t	be		Contraction	
I	am not	thinkii	l'm not	thinking.
He She It	is not	drawii	He's not She isn't It isn't	drawing.
You* We They	are no	listeni	You're not We aren't They aren't	listening to music.

<sup>\*</sup>You is either singular or plural.



# **Negative Present Progressive**

### Complete the chart.

Subject	be		Contraction	
-				
<u> </u>	am not	thinking.	I'm not	thinking.
He She It	is not	drawing.	He's not She isn't It isn't	drawing.
You* We They	are not	listening to music.	You're not We aren't They aren't	listening to music.

<sup>\*</sup>You is either singular or plural.

# **Exercise B**



### Raise your hand if you agree.

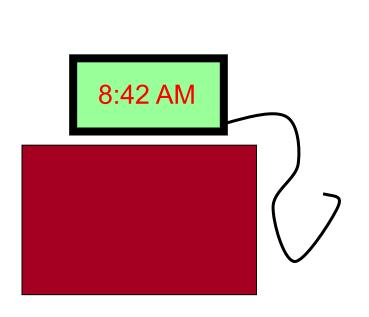
### "Right now...

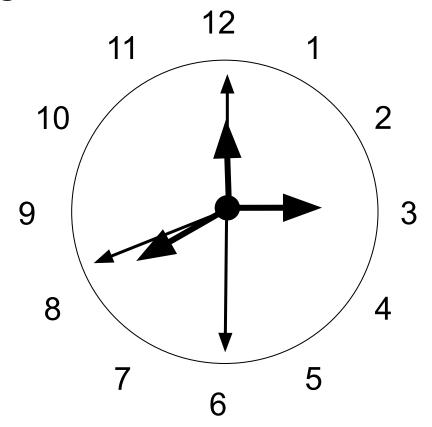
- 1. I am not talking."
- 2. We aren't eating."
- 3. He's not learning."
- 4. She is not singing."



## **Exercise C**

If it is the time on the clock, what are you or your partner doing or not doing?







# Review

Subject	be		Contraction		
I	am am not	thinking.	I'm I'm not	thinking.	
He She It	is is not	drawing.	He's She isn't It's not	drawing.	
You* We They	are are not	listening to music.	You're We aren't They're not	listening to music.	

<sup>\*</sup>You is either singular or plural.