#### Инструкция по выполнению заданий

Устная часть КИМ ЕГЭ по английскому языку включает в себя 4 задания.

Задание 1 – чтение вслух небольшого текста научно-популярного характера. Время на подготовку – 1,5 минуты.

В задании 2 предлагается ознакомиться с рекламным объявлением и задать пять вопросов на основе ключевых слов. Время на подготовку – 1,5 минуты.

В задании 3 предлагается выбрать одну из трёх фотографий и описать её на основе плана. Время на подготовку -1,5 минуты.

В задании 4 ставится задача сравнить две фотографии на основе предложенного плана. Время на подготовку – 1,5 минуты.

Общее время ответа одного экзаменуемого (включая время на подготовку) – 15 минут.

Каждое последующее задание выдаётся после окончания выполнения предыдущего задания. Всё время ответа ведётся аудио- и видеозапись.

Постарайтесь полностью выполнить поставленные задачи, старайтесь говорить ясно и чётко, не отходить от темы и следовать предложенному плану ответа. Так Вы сможете набрать наибольшее количество баллов.

Желаем успеха!

Task 1. Imagine that you are preparing a project with your friend. You have found some interesting material for the presentation and you want to read this text to your friend. You have 1.5 minutes to read the text silently, then be ready to read it out aloud. You will not have more than 1.5 minutes: to read it.

Geography is the study of the Earth and its features, its inhabitants, and its phenomena. The word *geography comes from Greek. It means "to write and draw about the Earth". Geography* studies continents, seas, rivers and mountains. It deals with all the people and animals that live on the Earth. It is interested in the things that happen on the Earth like tides, winds, and earthquakes. A person who is an expert in geography is a geographer. A geographer tries To understand the world and the things that are in it, how they started and how they have .changed. Geographers need to know a lot about maps because maps are very important for understanding geography.

Geography is divided into two main parts called physical geography and hurmin geography. Physical geography studies the natural environment and hurmin geography studies the human environment. Human geography studies include things such as the population in a country, a country's economy and so on.

Task 1 Read the text aloud.

Geography is the study of the Earth and its features, its inhabitants, and its phenomena. The word *geography comes from Greek. It means "to write and draw about the Earth". Geography* studies continents, seas, rivers and mountains. It deals with all the people and animals that live on the Earth. It is interested in the things that happen on the Earth like tides, winds, and earthquakes. A person who is an expert in geography is a geographer. A geographer tries To understand the world and the things that are in it, how they started and how they have changed. Geographers need to know a lot about maps because maps are very important for understanding geography.

Geography is divided into two main parts called physical geography and hurmin geography. Physical geography studies the natural environment and hurmin geography studies the human environment. Human geography studies include things such as the population in a country, a country's economy and so on.

#### Task 2. Study the advertisement.

You are considering visiting the city and now you are calling to find out more information. In 1.5 minutes you are to ask five direct questions to find out the following:

- 1) Opening hours
- 2) Number of exhibits
- 3) if one can take photos
- 4) Admission fee
- 5) group discounts



You have 20 seconds to ask each question.

1) Opening hours



2) Number of exhibits



3) if one can take photos



4) Admission fee




5) group discounts



Task 3. Imagine that while travelling during your holidays you took some photos.

Choose one photo to present to your friend.







You will have to start speaking in 1.5 minutes and will speak for not more than 2 minutes. In your talk remember to speak about:


when you took the photo
what/who is in the photo
what is happening
why you took the photo
why you decided to show the picture to your friend

Vou have to talk continuously starting with I've chosen photo number

Task 3. Imagine that while travelling during your holidays you took some photos.

Choose one photo to present to your friend.







1

2

3

### **Choose the photo**

### Task 3. Start speaking and speak for not more than 2 minutes



#### In your talk remember to speak about:

when you took the photo
what/who is in the photo
what is happening
why you took the photo
why you decided to show the picture to your friend

Task 4. Study the two photographs. In 1.5 minutes be ready to compare and contrast the photographs:

- give a brief description of the photos (action, location)
- say what the pictures have in common
- say in \vhat way the pictures are different
- say which of the sports presented in the pictures you'd prefer
- explain why

You will speak for not more than 2 minutes (12-15 sentences). You have to talk continuously





- 4
- Task 4. Study the two photographs. In 1.5 minutes be ready to compare and contrast the photographs:
- give a brief description of the photos (action, location)
- say what the pictures have in common
- say in \vhat way the pictures are different
- say which of the sports presented in the pictures you'd prefer
- explain why






# TEST OVER THANK YOU

Прослушайте ваши ответы

Task 3. Start speaking and speak for not more than 2 minutes



#### In your talk remember to speak about:

when you took the photo
what/who is in the photo
what is happening
why you took the photo
why you decided to show the picture to your friend

Task 4. Study the two photographs. In 1.5 minutes be ready to compare and contrast the photographs:

- give a brief description of the photos (action, location)
- say what the pictures have in common
- say in \vhat way the pictures are different
- say which of the sports presented in the pictures you'd prefer
- explain why

1.



2.



# TEST OVER THANK YOU

Прослушайте ваши ответы

Task 3. Start speaking and speak for not more than 2 minutes



#### In your talk remember to speak about:

when you took the photo
what/who is in the photo
what is happening
why you took the photo
why you decided to show the picture to your friend

#### TASK #4. PREPARATION - 01:30 min. ANSWER - 02:00 min.

4

Task 4. Study the two photographs. In 1.5 minutes be ready to compare and contrast the photographs:

- give a brief description of the photos (action, location)
- say what the pictures have in common
- say in \vhat way the pictures are different
- say which of the sports presented in the pictures you'd prefer
- explain why





Task 4. Study the two photographs. In 1.5 minutes be ready to compare and contrast the photographs:

- give a brief description of the photos (action, location)
- say what the pictures have in common
- say in \vhat way the pictures are different
- say which of the sports presented in the pictures you'd prefer
- explain why





# TEST OVER THANK YOU

Прослушайте ваши ответы