

Your Awesome Presentation Title

An Even More
Amazing Subtitle



Your Awesome Presentation Title

An Even More
Amazing Subtitle

Your Awesome Presentation Title

An Even More
Amazing Subtitle



Welcome!

Thanks for joining us

Begin with an outline or agenda to give a big picture view

01

Title of your first part

Short description here

02

Title of your second part

Short description here

03

Title of your third part

Short description here

04

Title of your fourth part

Short description here

05

Title of your fifth part


Short description here

06

Title of your sixth part

Short description here

Give your audience a break!



9:00 AM		Beginning of the presentation
10:30-10:45 AM		Coffee Break
12:00-1:00 PM		Lunch Break
2:30-2:45 PM		Coffee Break
4:00-4:30 PM		Q&As session / Closure

01

Transition Slide

Design option #1

02

Transition Slide

Design option #2

Transition Slide

Design option #3





Transition Slide

Design option #4



Coffee Break

We will start again in 30'



4

Use a **title** with specific & relevant (only) **content**

- People CAN'T listen while reading your slide.
- Always stick to the most important message.
- Less is more... be concise.
- And don't kill your presentation with too many bullet point slides. Use visuals instead!

Using a **light background** is an option to be considered

- A light background might be easier to read
- Is a better option if you intend to print your document
- Suits diagrams or graphics insertion

Relevant content displayed with **2 columns** is also nice!

- Lorem ipsum dolor sit amet, dui eu. Metus tortor. Eu ut lorem, est sodales amet.
- Maecenas nam mattis, condimentum semper tristique. Morbi sed diam ullamcorper cubilia et.
- Lectus mi at, inceptos lacinia necessitatibus. Velit risus suspendisse.
- Tempor ut id, nam praesentium, ridiculus dui sodales. Justo ipsum magna, massa nec

A person's hands are positioned in the foreground, with fingers spread to frame a scenic view. The hands are adorned with intricate henna designs: a vertical line on the left index finger and a large, circular pattern on the left wrist. The right wrist also features a henna design. The background shows a vibrant turquoise bay nestled between steep, forested mountains. The sky is clear and blue. A semi-transparent green and blue gradient overlay covers the bottom half of the image, providing a backdrop for the text.

1 image says more

...than a thousand words

BIG

is beautiful

Less (text) is more



Support your claims
with a short and
powerful quote

Author's name

Use **infographics** to transform your data into engaging visual content

Some Fun Memory Facts

Memories start forming in the womb – as early as 4 months into a pregnancy!



The storage capacity of the human brain is virtually limitless.



Sleep aids storage and retrieval of long-term memories



The mind must be exercised just like any other muscle in the body



An adult can remember twenty to one hundred thousand words



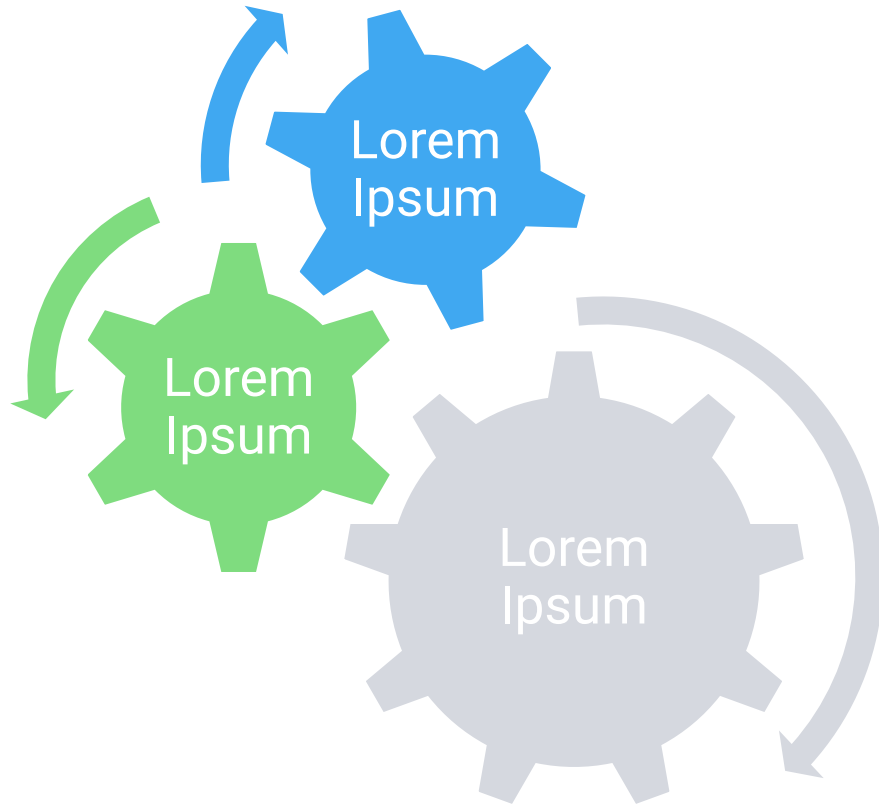
Caffeine doesn't maintain memory performances, it only increases alertness.



A person is swimming in a body of water, with their arm extended forward. The background shows a hilly landscape under a bright sky. A white rectangular box with a thin border is overlaid on the left side of the image, containing text.

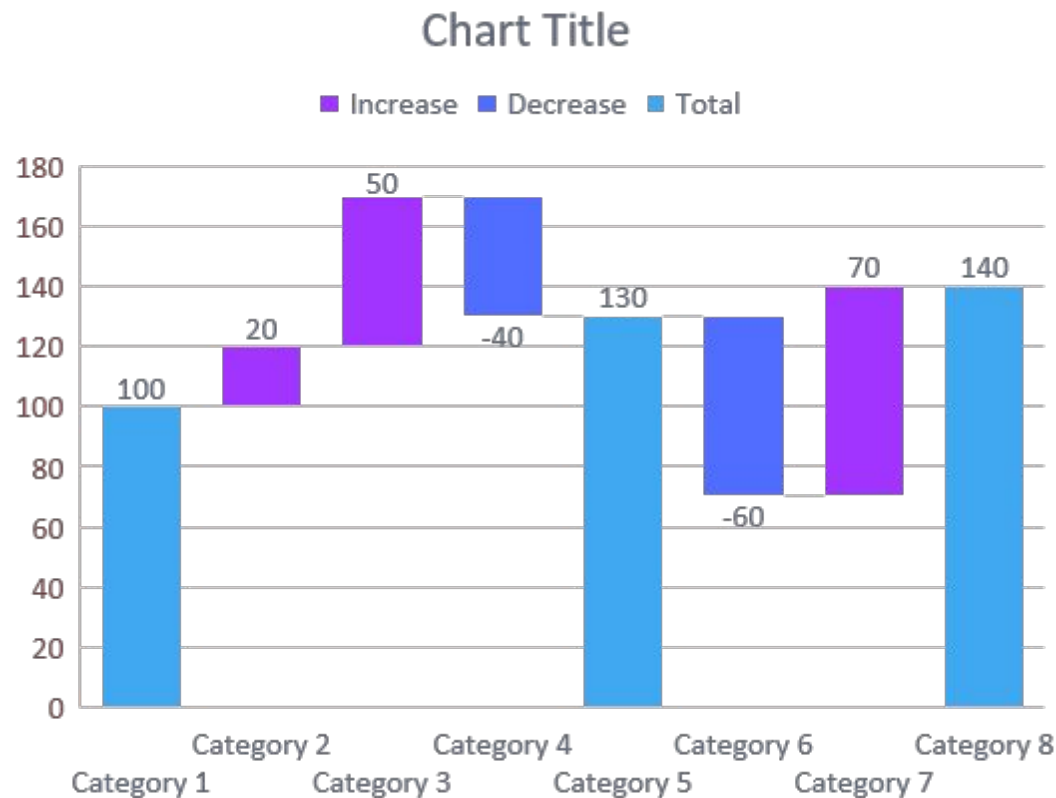
Support your
text with a
strong and
relevant picture

SmartArt graphics are very easy-to-use and so effective!



- Lorem ipsum dolor sit amet, dui eu. Metus tortor. Eu ut lorem, est sodales amet.
- Maecenas nam mattis, condimentum semper tristique. Morbi sed diam.

Use simple and clear **charts** to make information easier to visualize



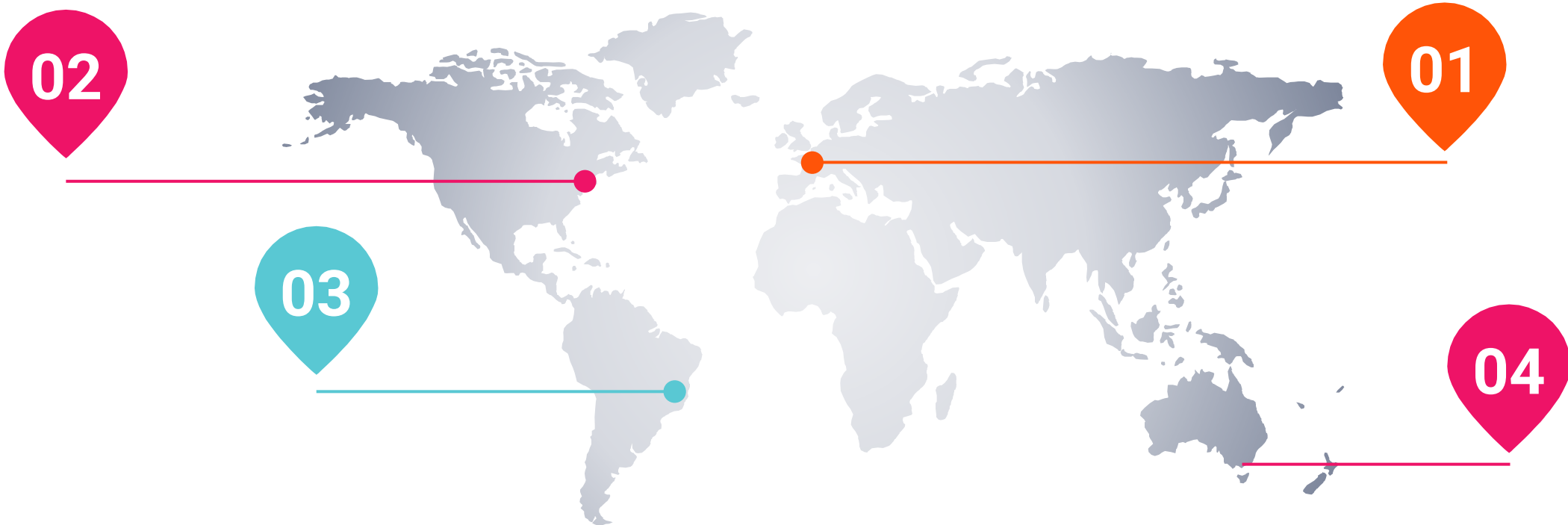
- Lorem ipsum dolor sit amet, duis eu. Metus tortor. Eu ut lorem, est sodales amet.
- Maecenas nam mattis, condimentum semper tristique. Morbi sed diam.

Organize your relevant numbers and figures with **tables**

	Column Title 1	Column Title 2	Column Title 3	Column Title 4
First Row	2 500	4 250	6 500	4 700
Second Row	12 300	1 200	7 800	9 850
Third Row	450	850	200	2 100
Fourth Row	9 800	5 600	4 200	7 800
Fifth Row	250	470	150	890
TOTAL	25,300	24,270	18,850	25,340

- Lorem ipsum dolor sit amet, dui eu. Metus tortor. Eu ut lorem, est sodales amet.
- Maecenas nam mattis, condimentum semper tristique. Morbi sed diam.


Use a **map** for infographics, statistics or to visualize locations



- Lorem ipsum dolor sit amet, dui eu. Metus tortor. Eu ut lorem, est sodales amet. Maecenas nam mattis, condimentum semper tristique.

Use uniform **colors** that really work with your template

These custom colors are already built in this template – use this palette when adding some new content or graphics:



Thank You!

Do you have any questions?

JOHN SHOWEET

PRESENTATION EXPERT



1234 Lorem St, Ipsum, 56789, Country



+00 123 456 7890



your@email.com

