1 Task 1. Study the advertisement.



- 1) availability of flats for rent
- 2) location of flat
- 3) what modern conveniences the flat has
- 4) public transport connections
- 5) availability of discounts if paid 6 months ahead

1) availability of flats for rent

You have 20 seconds.



- 1) availability of flats for rent
- 2) location of flat
- 3) what modern conveniences the flat has
- 4) public transport connections
- 5) availability of discounts if paid 6 months ahead

2) location of the flat

You have 20 seconds.



- 1) availability of flats for rent
- 2) location of flat
- 3) what modern conveniences the flat has
- 4) public transport connections
- 5) availability of discounts if paid 6 months ahead

3) what modern conveniences the flat has

You have 20 seconds.



- 1) availability of flats for rent
- 2) location of flat
- 3) what modern conveniences the flat has
- 4) public transport connections
- 5) availability of discounts if paid 6 months ahead

4) public transport connections

You have 20 seconds.



- 1) availability of flats for rent
- 2) location of flat
- 3) what modern conveniences the flat has
- 4) public transport connections
- 5) availability of discounts if paid 6 months ahead

5) availability of discounts if paid for 6 months ahead

You have 20 seconds.



- 1) availability of flats for rent
- 2) location of flat
- 3) what modern conveniences the flat has
- 4) public transport connections
- 5) availability of discounts if paid 6 months ahead

2

Task 2. Imagine that you took these photos. Choose one photo to present to your friend.








You will have to start speaking in 3 minutes and will speak for not more than 3 minutes. In your talk remember to speak about:

when you took the photo
what/who is in the photo
what is happening
why you keep the photo
why you decided to show the picture to your friend

You have to talk continuously, starting with I've chosen photo number

2

Task 2. Imagine that you took these photos. Choose one photo to present to your friend.



Choose the photo

2

Task 2. Start speaking and speak for not more than 3 minutes



In your talk remember to speak about:

when you took the photo
what/who is in the photo
what is happening
why you keep the photo
why you decided to show the picture to your friend

Task 3. Study the two photographs. In 3 minutes be ready to compare and contrast the photographs:

- give a brief description of the photos (action, location)
- say what the pictures have in common
- say in what way the pictures are different
- say which way of view you find more appealing
- explain why

You will speak for not more than 3 minutes. You have to talk continuously.

1.





- **Task 3. Compare and contrast the photographs:**
- give a brief description of the photos (action, location)
- say what the pictures have in common
- say in what way the pictures are different
- say which view you find more appealing
- explain why

You will speak for not more than 3 minutes. You have to talk continuously.

1.





TEST OVER THANK YOU

2 Task 2. Start speaking and speak for not more than 3 minutes



In your talk remember to speak about:


when you took the photo
what/who is in the photo
what is happening
why you keep the photo
why you decided to show the picture to your friend

Task 3. Study the two photographs. In 3 minutes be ready to compare and contrast the photographs:

- give a brief description of the photos (action, location)
- say what the pictures have in common
- say in what way the pictures are different
- · say which view you find more appealing
- explain why

You will speak for not more than 3 minutes. You have to talk continuously.

1.





- **Task 3. Compare and contrast the photographs:**
- give a brief description of the photos (action, location)
- say what the pictures have in common
- say in what way the pictures are different
- say which view you find more appealing
- explain why

You will speak for not more than 3 minutes. You have to talk continuously.

1.





TEST OVER THANK YOU

Task 2. Start speaking and speak for not more than 3 minutes



In your talk remember to speak about:


when you took the photo
what/who is in the photo
what is happening
why you keep the photo
why you decided to show the picture to your friend

Task 3. Study the two photographs. In 3 minutes be ready to compare and contrast the photographs:

- give a brief description of the photos (action, location)
- say what the pictures have in common
- say in what way the pictures are different
- say which view you find more appealing
- explain why

You will speak for not more than 3 minutes. You have to talk continuously.

1.






- **Task 3. Compare and contrast the photographs:**
- give a brief description of the photos (action, location)
- say what the pictures have in common
- say in what way the pictures are different
- say which view you find more appealing
- explain why

You will speak for not more than 3 minutes. You have to talk continuously.

1.





TEST OVER THANK YOU