Инструкция по выполнению заданий


Устная часть включает в себя 4 задания.

ЗАДАНИЕ 1 – задать пять вопросов на основе ключевых слов по рекламному объявлению. Время на подготовку – 1,5 минуты. Выполнение -1,5 минуты. ЗАДАНИЕ 2 – описание по плану одной из 3 фотографий на выбор. Время на подготовку – 2 минуты. Выполнение - 2 минуты. ЗАДАНИЕ 3 – сравнение двух фотографий на основе предложенного плана. Время на подготовку – 2 минуты. Выполнение - 2 минуты.

ЧИТАЙТЕ ЗАДАНИЯ ВНИМАТЕЛЬНО! ЗАДАНИЯ ВЫДАЮТСЯ АВТОМАТИЧЕСКИ.

Желаем успеха!

Task 2. Study the advertisement.




- 1) size of the swimming pool
- 2) opening hours
- 3) minimum age to use the pool
- 4) taking photos
- 5) number of dolphins in the pool

Task 2. Ask five direct questions to find out the following:

1) size of the swimming pool

You have 20 seconds.



- 1) size of the swimming pool
- 2) opening hours
- 3) minimum age to use the pool
- 4) taking photos
- 5) number of dolphins in the pool

Task 2. Ask five direct questions to find out the following:

2) Opening hours

You have 20 seconds.




- 1) size of the swimming pool
- 2) opening hours
- 3) minimum age to use the pool
- 4) taking photos
- 5) number of dolphins in the pool

Task 2. Ask five direct questions to find out the following:

3) minimum age to use the pool

You have 20 seconds.




- 1) size of the swimming pool
- 2) opening hours
- 3) minimum age to use the pool
- 4) taking photos
- 5) number of dolphins in the pool

Task 2. Ask five direct questions to find out the following:

4) taking photos

You have 20 seconds.




- 1) size of the swimming pool
- 2) opening hours
- 3) minimum age to use the pool
- 4) taking photos
- 5) number of dolphins in the pool

Task 2. Ask five direct questions to find out the following:

5) number of dolphins in the pool

You have 20 seconds.




- 1) size of the swimming pool
- 2) opening hours
- 3) minimum age to use the pool
- 4) taking photos
- 5) number of dolphins in the pool

Task 3. Imagine that these are photos from your photo album. Choose one photo to present to your friend.








You will have to start speaking in 2 minutes and will speak for not more than 2 minutes. In your talk remember to speak about:

when and where you took the photo
what/who is in the photo
what is happening
why you keep the photo
why you decided to show the picture to your friend

Task 3. Imagine that these are photos from your photo album. Choose one photo to present to your friend.







1

2

3

Choose the photo

Task 3. Start speaking and speak for not more than 2 minutes



In your talk remember to speak about:

when and where you took the photo
what/who is in the photo
what is happening
why you keep the photo
why you decided to show the picture to your friend

Task 4. Study the two photographs. In 2 minutes be ready to compare and contrast the photographs:

- give a brief description of the photos (action, location)
- say what the pictures have in common
- say in what way the pictures are different
- say which kind of life presented in the pictures you'd prefer for wild animals
- explain why

You will speak for not more than 2 minutes. You have to talk continuously.

1.



2.



- 4 Task 4. Compare and contrast the photographs:
- give a brief description of the photos (action, location)
- say what the pictures have in common
- say in what way the pictures are different
- say which kind of life presented in the pictures you'd prefer for wild animals
- explain why

You will speak for not more than 2 minutes. You have to talk continuously.


1. 2.





TEST OVER THANK YOU

Task 3. Start speaking and speak for not more than 2 minutes



In your talk remember to speak about:

when and where you took the photo
what/who is in the photo
what is happening
why you keep the photo
why you decided to show the picture to your friend

TASK #4. PREPARATION - 02:00 min. ANSWER - 02:00 min.

PREPARATION

Task 4. Study the two photographs. In 2 minutes be ready to compare and contrast the photographs:

- give a brief description of the photos (action, location)
- say what the pictures have in common
- say in what way the pictures are different
- say which kind of life presented in the pictures you'd prefer for wild animals
- explain why

You will speak for not more than 2 minutes. You have to talk continuously.

1. 2.





Task 4. Compare and contrast the photographs:

- give a brief description of the photos (action, location)
- say what the pictures have in common
- say in what way the pictures are different
- say which kind of life presented in the pictures you'd prefer for wild animals
- explain why

You will speak for not more than 2 minutes. You have to talk continuously.

1.

2.





TEST OVER THANK YOU

Task 3. Start speaking and speak for not more than 2 minutes



In your talk remember to speak about:

when and where you took the photo
what/who is in the photo
what is happening
why you keep the photo
why you decided to show the picture to your friend

Task 4. Study the two photographs. In 2 minutes be ready to compare and contrast the photographs:

- give a brief description of the photos (action, location)
- say what the pictures have in common
- say in what way the pictures are different
- say which kind of life presented in the pictures you'd prefer for wild animals
- explain why

You will speak for not more than 2 minutes. You have to talk continuously.

1. 2.





- 4 Task 4. Compare and contrast the photographs:
- give a brief description of the photos (action, location)
- say what the pictures have in common
- say in what way the pictures are different
- say which kind of life presented in the pictures you'd prefer for wild animals
- explain why

You will speak for not more than 2 minutes. You have to talk continuously.

1. 2.





TEST OVER THANK YOU