
# Deloitte.

# RISK dive

Our approach for support in project's development process



## **RISK** dive Project overview and management approach

**RiskDive** is a R&D project which consists of several parallel independent streams that have to be connected into single IT solution at the end

## Key project streams:

- Generic calculation logic
- Machine learning
- Back-end development
- Front-end development

### Main risks:

- R&D project implies high level of uncertainty in project requirements and its frequent changes based on results of testing and deliverables from each stream
- It's hard to provide reasonable time/effort estimations due to high fluctuation and frequent changes of requirements
- Mentioned issues lead to risk of mismatch in timeline of integration of deliverables from different streams into single solution

### **Our approach:**

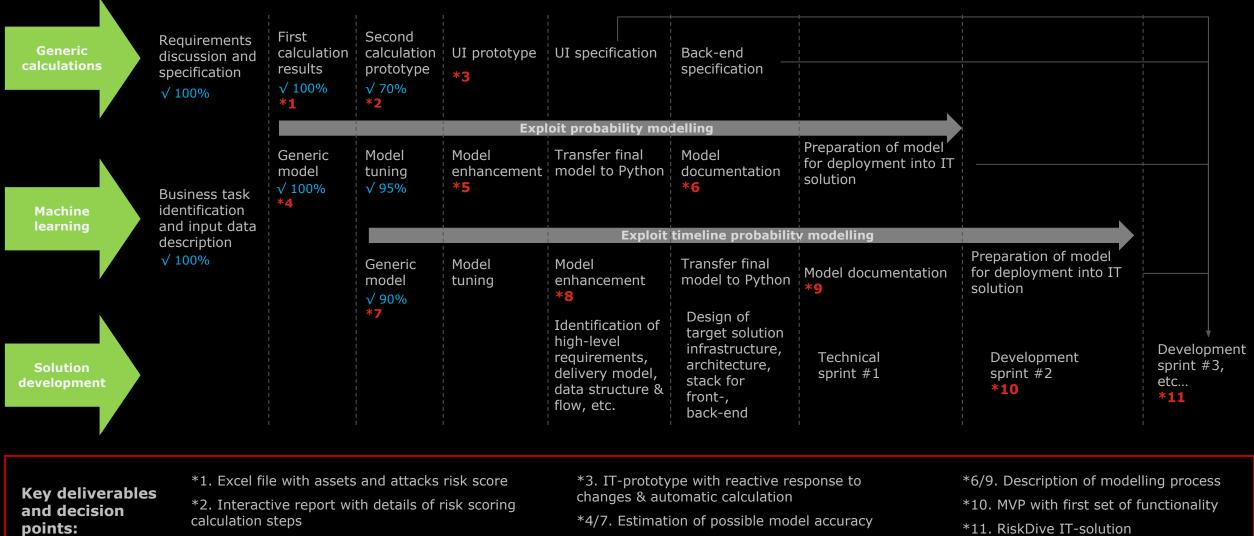
- Start each stream with MVP (minimum value product) and enhance it with additional functionality within small iterations (sprints) of adding pieces of new functionality
- Define / agree requirements for each new sprint at the sprint beginning and test / accept results at the end of each sprint
- Estimations will be provided for each stream and charged on time & material basis

## Expected advantages:

- Iterative approach allows to get first results for testing and specification of requirements ASAP.
- Each next sprint will be planned taking into account the results and current status of all other streams.
- DTT Canada team will track and approve efforts and results on regular basis (in-line with sprints duration)
- Short-term sprints reduces risk of wasted resources due to unclear specification or unacceptable results based on testing outcome
- Sprint-by-sprint planning allows to focus only on current critical functionality instead of planning the whole scope, which will be probably changed due to specific of R&D



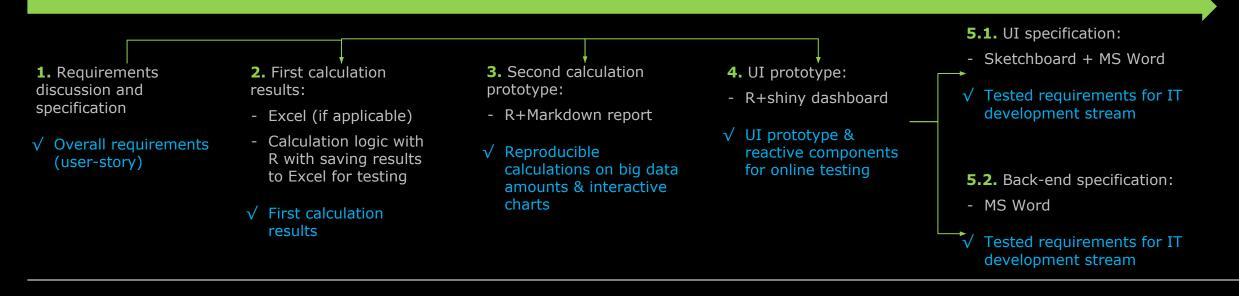
## dive Overall project's streams – our current understanding



\*5/8. Final model

## **RISK** Generic calculation logic with back-, front-end streams


Each step is aimed to get MVP, to test results and adjust / clarify requirements for further steps ASAP. Sprint duration – 1 week, one task might be done during one sprint ore more than one sprint



We use **R** as one of the fastest ways to develop comprehensive calculations based on significant amount of data and implement ML or specific calculations (e.g. automatically create network connections map or all possible attack routs)

We use **R+Markdown** for developing of interactive reports (html) which reuse already developed R functionality and provide interactive data visualization and conditional description

#### Sketchboard illustrative example:



We use **R+shiny** for prototyping of IT solution with reuse of already developed R+Markdown. R+shiny prototypes provides data reactivity, so we can change system parameters and get calculation output in online mode

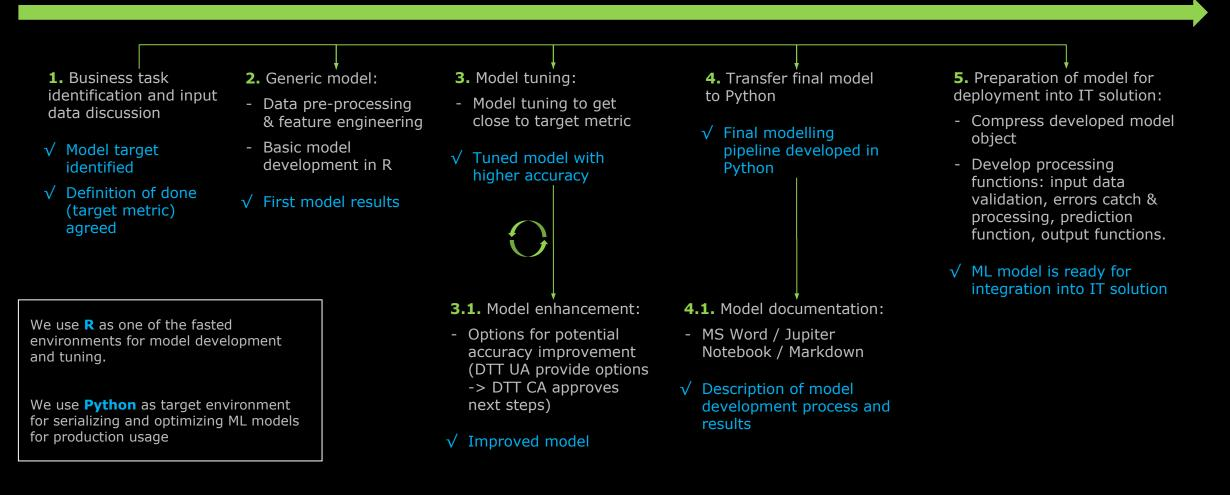
We use **Sketchboard** as fast approach for visualization and specification of mockups for graphical interfaces

#### R+Shiny illustrative example:



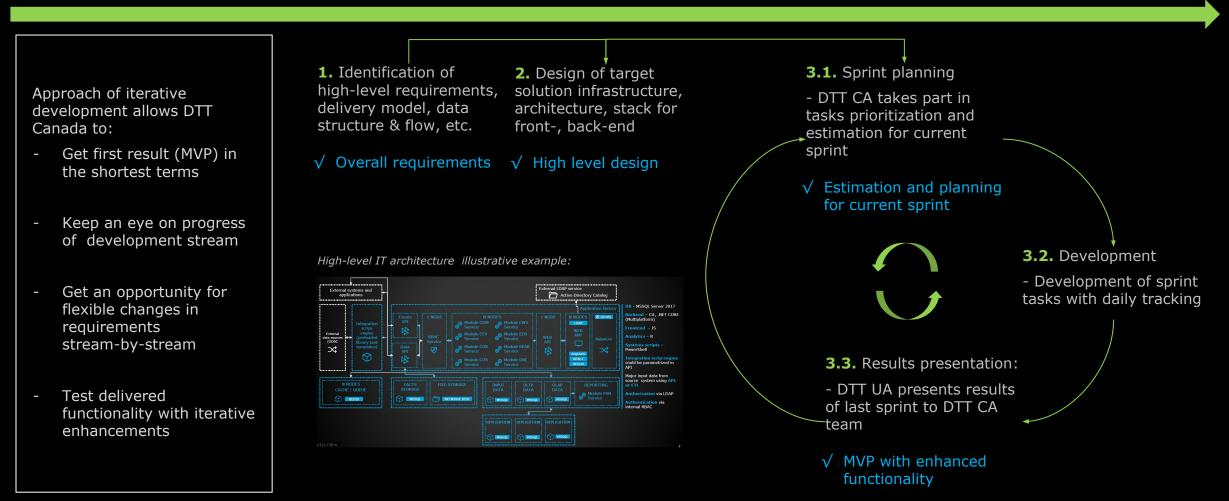
## **RISK** dive Machine learning stream

Each step is aimed to get first ML model's performance estimation ASAP and enrich the model (try to increase accuracy) step-by-step Sprint duration – 1 week, one task might be done during one sprint ore more than one sprint



## **RISK** dive IT solution development

Each stream is aimed to focus only on current most valuable functionality and develop the solution step-by-step with flexibility to cover changes during project Sprint duration – 2 weeks



## **RISK** dive Example of next sprint planning & estimation

Sprint #1	Start:	10.12.2018	End:	14.12.2018			
Task#	Stream	Task / delivery format	Estimation	Assignee	Grade	RPH	Cost, \$
1	Generic	Implement calculation logic of iterative exclusion of each CVE with recalculation of overall network risk-score for prioritization of CVE's for remediation plan (R)	3 MDs / 24 hrs	Potseluev, Vasyl (UA - Kyiv)	С	50	1 200,00
2	Generic	Take into account direct connection of a device to Internet (R)	0.2 MDs / 1.5 hrs	Potseluev, Vasyl (UA - Kyiv)	С	50	75,00
3	Generic	Change calculation logic to reflect the case when attack should stop after asset with zero risk-score (R)	0.4 MDs / 3 hrs	Potseluev, Vasyl (UA - Kyiv)	С	50	150,00
4	Generic	Enhance scoring calculation report (R+Markdown / html)	1 MDs / 8 hrs	Skrypin, Mykola (UA - Kyiv)	М	85	680,00
5	ML	Exploit probability model – maximize model fitting to acceptance criteria (Python)	0.5 MDs / 4 hrs	Skrypin, Mykola (UA - Kyiv)	М	85	340,00
6	ML	Prepare options for Exploit probability model enhancement (MS Word)	0.2 MDs / 1.5 hrs	Skrypin, Mykola (UA - Kyiv)	М	85	127,00
7	ML	Exploit timeline model – finalize data processing, feature engineering and generic modeling pipeline. Train baseline model to get first estimation of AUC & precision (email)	4 MDs / 32 hrs	Biliachenko, Yuliia (UA - Kyiv)	С	50	1 600,00
8	IT development	Prepare questionnaire regarding high-level requirements, delivery model, data structure & flow to identify key requirement for the solution (Excel)	0.5 MDs / 4 hrs	Skrypin, Mykola (UA - Kyiv)	М	85	340,00
		Total:	9.75 MDs / 78 hrs			Total:	4 512, 00