
Открытый урок в 4 «а» классе

"Let us try to be polite"

по учебнику М.З. Биболетовой "Enjoy English" 4 класс




Разработала учитель английского языка МБОУ «Гимназия №1 п. Навля» Терехова Марина Васильевна

DO THE CROSSWORD!

1	J	U	M	P	E	D	
		2	T	0	0	K	
		3	F	L	E	W	
	4	S	A		D		
5	W	E	N	T			
		6	В	E	G	A	N

LET US TRY TO BE POLITE.

LET US TRY TO BE POLITE
IN EVERYTHING WE DO.
REMEMBER ALWAYS TO SAY "PLEASE",
AND DON'T FORGET "THANK YOU".



What do we do when we want to be polite?

Call up before visiting your

friend

Don't be late


Don't talk with your mouth full

Wash
your
hands
before
you eat

Say
"thank
you"
and
"good
bye"

ARE YOU POLITE?

Listen, read and act out.



IT'S TIME TO HAVE A REST

Let's sing a song:

http://learnenglishkids.britishcouncil.org/en/songs/i-can-run


CHECK YOURSELF

Last Saturday my sister Betsy and I had our birthday party. We got a lot of presents. Mum made a birthday cake. Her cake was very tasty. Dad gave us flowers. His flowers were beautiful. Grandma and grandpa sang "A Birthday Song". Their song was merry. We had a good time.

ANSWER THE QUESTIONS:

Did you like the lesson?

What did you like best of all?



WRITE DOWN YOUR HOMEWORK, PLEASE!

Учебник с.84 слова в рамочке повторить Упр. 11 письменно Рабочая тетрадь с. 44 упр.22,23

THANK YOU FOR THE LESSON! GOOD BYE!