# TRAVELLING ACROSS GREAT BRITAIN

План-конспект урока английского языка в 8а классе от 22 октября 2014 года

### Цели урока:

- 1. Совершенствование навыков монологической диалогической речи
- аудирования и чтения.
- 2. Развитие навыков компьютерной графики.

ENGLISH

### Оборудование:

- 1) компьютер;
- 2) нетбуки;
- 3) лингафонное оборудование;
- 4) интерактивная доска.

### Ход урока:

I. Начало урока. Hello, students Hello, guests!

Today we have un unusual lesson. Look, it the screen watch video and tell me

what the theme of our lesson is?

Yes, w'll speak about travelling to London, across Great Britain.

- 1. What countries does Great Britain consist of?
- 2. Show me this countries at the map, please.
- 3. Could you tell me. Why do people travel?
- T: Why do you want to visit Great Britain?
- II. What countries would you like to visit?

(Видео)

I think w'll speak about travelling.



- **S**<sub>1</sub>: Great Britain consists of England, Northern Ireland and Scotland.
- $S_2$ : (показывает на интерактивную доску).
- S: Millions of people all over the world spend their holidays travelling. They travel to see other countries and continents, modern cities and the ruins of ancient towns.



**S**<sub>4</sub>: They travel to enjoy picturesque places, or just for a change of scene



## try different food to listen to different musical rhythms.







**S**<sub>1</sub>: I want to visit Great Britain because I want to improve and to practice my English and see the places of Interests of Great Britain.



S, I'd like to visit Engiand Decause I want to see the places of interests of England.







**S**<sub>2.</sub> I'd like to visit Scotland because I want to see Highland Games.



**S**<sub>3</sub>. I would like to visit Ireland, because I am fond of Irish dancing.

# III. Основной этап урока. Now we are ready to start our excursion to London.





abroad.

visas.

**S**<sub>1</sub>: You must get a visa for most of the countries

**S**<sub>2</sub>: American tourists to the UK do not need to get

 $S_3$ : You must not forget your passport.

 $\mathbf{S}_{\mathbf{L}}$ : All travelers must fill in the customs declaration.

**S**<sub>5</sub>: If you have any questions about what must be declared, you should ask a customs officer.

**S**<sub>2</sub>: You should read the Tips for visitors leaflet before your

trip.

agent.

**S**<sub>7</sub>: If you have any problems, you ought to ask

2) We need a visa to England. We are filling in the application



# Образцы заявлений на нэтбуках и компьютерах

#### Visa 4UK

<u>Section</u> 1- What type of VISA are you applying for?

Please attach two recent photographs in this box.

Please tick the appropriate box.

Family visitor General visitor Business visitor

• If you applying as a visitor, for how long do you want the visa? Note: you can only stay In the UK for a maximum of 6 months of any one time.

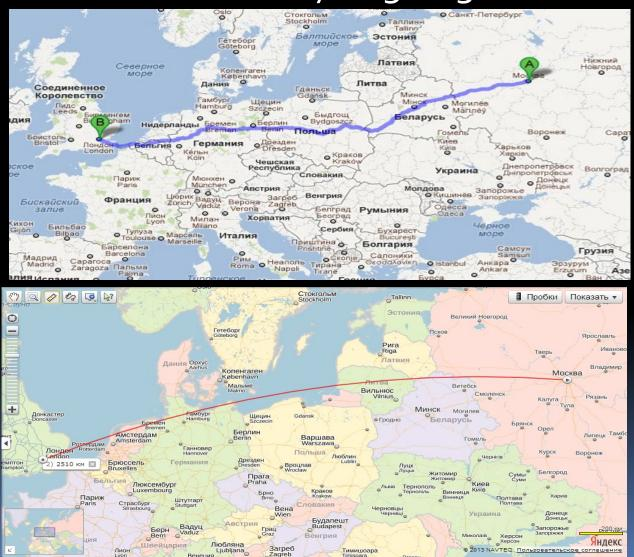
6 moths 1 year 2 year 5 years 10 years

Student Returning Resident

#### <u>Section 2</u>- about you

<ul><li>Please tell us ye</li></ul>	our	42 <b>№</b> 1357925
Mikhail Alexsandrovitch Inin		
2.3 Date of birth 23 December 1998	2.4 Place of birth. Obninsk, Russia	2.5 Nationality. Russian
2.6 Sex Male Female	2.7 Marital status Single Mar Divorced Windowed Separated	
2.8 What is your father's full name? Alexandr Pavlovitch Inin		
2.9 What is your mother's full name? Anna Nikolaevna Inina		
2.10 Your permanents home address? 11,10 Lipovaya Street, Obninst, 436030 Russia	2.11 Your correspondence address if different from 2.10	
2.12 Any home telephone number: 222-771	2.13 Any home for number	2.14 Your personal e-mail address: mashainin@Obninsk.ru

- Section 3 About your stay in the UK.
- 3.1 How long are you going to stay in the UK?
- 3.2 On what date are you going to arrive?



1) How do you think How long does it take to get to London from Moscow By plane?

**2)** How long does it take to get to London from Moscow by train?

**S**<sub>1</sub>: It takes me about four – five hours.

S<sub>3</sub>: It takes me 1-2 days.

**4.** Аудирование с извлечением детальной информации (диалог слушают без визуального текста).

Now put on your headphones and listen the dialogue and after listening you will do some exercise on your laptops?

Misha is going to buy the ticket to England.

#### Listen and state: True, False

- a) The name of a bus company is Asialines
- b) The name of an airline British Airways
- c) The word for a very big boat which can carry buses and cars is a ferry
- d) The price for a plane ticket for an adult is £150
- e) The price for a plane ticket for children is £20

# The dialogue 7k. P.5 y.5.6

- Misha: How are we going to get to England?
- Rob: The cheapest way is by bus Euro lines go all over Europe.
- Misha: But how can we get to England by bus? England is an island?
- Rob: Oh, that's not a problem. In France the bus goes on a ferry. It is a big boat, which can carry buses, cars and people.
- Misha: How much is the bus then?
- Rob: A single ticket is £52 if you are 12 years old and £148 if you are older.
- Misha: That's really cheap! I am twelve. How long does it take?
- Rob: I don't know. We must find out.
- Misha: What about the plane?
- Rob: It is the fastest way. It took me only three and a half hours to get to Russia from England. But it was expensive! I paid £350 for a return ticket with British Airways.
- Misha: And what about the train?
- Rob: I don't think it's a good idea. It will take a long time to get to England by train and it is more expensive than the bus.

# **6.** Блиц-тест (чтение с извлечением детальной информации)

• Заполнить пробелы недостающей информацией из диалога в формате WORD (работа с тем же диалогом в печатном виде).

#### Complete the sentences with information from the text.

- ...cheapest way, because a ticket .... only £52.
- ...fastest way, because .... Rob only three and a half hours to get from... to... But is was ..... it costs £350.

Travelling by bus the cheapest way, because a ticket costs only £52.

The fastest way, because it takes Rob only three and a half hours to get from England to Russia. But it was expensive. It costs £350.

### 7. Монологическая речь.

Before the excursion I have invited two guides, who will recommend us the places of interests of London



**S**<sub>1</sub>. Tourists in London always want to visit Westminster and see <u>Big Ben.</u> They want to see the clock in its tower and to hear the bells. Big Ben is really a bell. You hear it every hour. It is a big bell. It weighs 13,720 kilograms. It has a deep lone (3Βγκ) and you can hear it on the radio: "This is the BBC. The time is six o'clock," And then you hear the deep boom of Big Ben six times.



**S**<sub>2</sub>. You can see the <u>Tower of London</u> from the river Thames. The Tower is very old. It has a long and cruel history. It is not just one building. The tall building is the White Tower, the oldest part of the Tower of London. The Bloody Tower is near the river. You do not see blood there today. But the Bloody Tower has a history of blood - the blood of men, women and even children. (Kapt. Tower of L.)

Now the King and the Queen of Britain do not live in the Tower. When the Queen is in London, she stays in Bucking-ham Palace

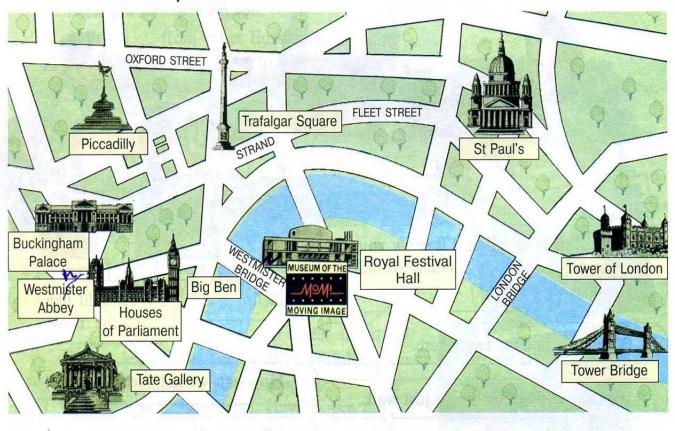


**S**<sub>1</sub>. The famous clock Big Ben stands near the <u>Houses of Parliament</u>. The country's leaders speak in the Houses of Parliament. The men and women there are the voice of the British people. The Houses of Parliament stand beside the river Thames. You can go on a boat from Westminster and see London from the river. You can also sec Big Ben and the Houses of Parliament from Westminster Bridge.



**S**<sub>2</sub>. Standing not far from the Houses of Parliament, Westminster Abbey is a symbol of England. The legend says that Westminster Abbey was founded by St Peter himself. We know that Westminster Abbey was built by King Edward in 1065. The coronation of all British Kings and Queens takes place in Westminster Abbey. Some famous English people are also buried here. The funeral service for Diana, Princess of Wales took place in Westminster Abbey in September 1997.

21. Look at the map of London. Find the places you know about. Name them. Find and name new places.



- **8**. Guess. Where we are.
- 1. Go along Oxford Street, and then turn right. Where are we? (St. Paul's Cathedral)
- 2. Go from Tower of London along the river Thames till Westminster Bridge then you should turn left and go straight. You will see a long building. What is it? (Buckingham Palace)
- 3. You are near Trafalgar Square. You can go on foot, but it takes a lot of time, you need go by bus number 4 till the London Bridge Bus stop. Cross the London Bridge you should turn left and go up the street till this building. Where are you? (Museum of the moving Image)
- 4. You are near Piccadilly. You need turn right and go straight till Trafalgar Square then go down the street and you will see Big Ben. And there is a building near Big Ben. What's name of this building? (Houses of Parliament)
- 5. You are near Tate Gallery. You need go up the street then turn left and go straight to crossroad and you are there. (Westminster Abbey)

#### 6. The conclusion.

1.Let's take results of our lesson.
Would you tell me your impressions
from travelling to London. What have
you learned at the lesson?

- 2. What is the most beautiful building in London?
- 3. What documents do you need to travel to London?
- 4. Will you travel to London next summer? Why?
- 5. What is the easiest way to get to London?
- 6. What interesting facts about London did you learn?
- 7. What was the easiest exercise at the lesson?
- 8. What was the most difficult exercise at the lesson?

**S** I have learned that...

S<sub>2</sub>. .....