English



That's me! Friends



Introduction. Aim of the lesson.

Aim of the lesson:

Today we're going to speak about friends and their traits, to have practice in describing one of your classmates, to read the blog post and complete the table



Work with Student's Book

Student's Book (ex.1, p.16)

VOCABULARY Look at the pictures and match the opposite adjectives. Then listen and check your answers



Look at the pictures and match the opposite adjectives



friendly





active



rude







outgoing



lazy

Match the opposite adjectives



friendly – unfriendly shy – outgoing active – lazy rude - polite



Student's Book (ex.2, p.16)

SPEAK Class Game Say three sentences describing one of your classmates (appearance and personality) to the class, including one sentence which is not true



Class Game







Student's Book (ex.3, p.16)

A) Read the blog post. In which paragraph can you find information about the following?



Read the blog post



x5+Q

About me

Hi! My name is Rob and I am 13 years old. I'm tall and slim and I have got curly dark hair and brown eyes. I'm very active and I love sports. *My favourite sport* is ice-hockey. I am also very outgoing and I've got lots of friends. I love spending time with them.



My best friend

My best friend's name is Marco. Marco is short and chubby. He's got short brown hair and blue eyes. He is friendly, and he is also very clever and helpful so I like studying with him. He plays ice-hockey too. We both play for the local ice-hockey team.

><



0 23

命公戀

In which paragraph can you find information about the following?

Rob's personality Rob's appearance

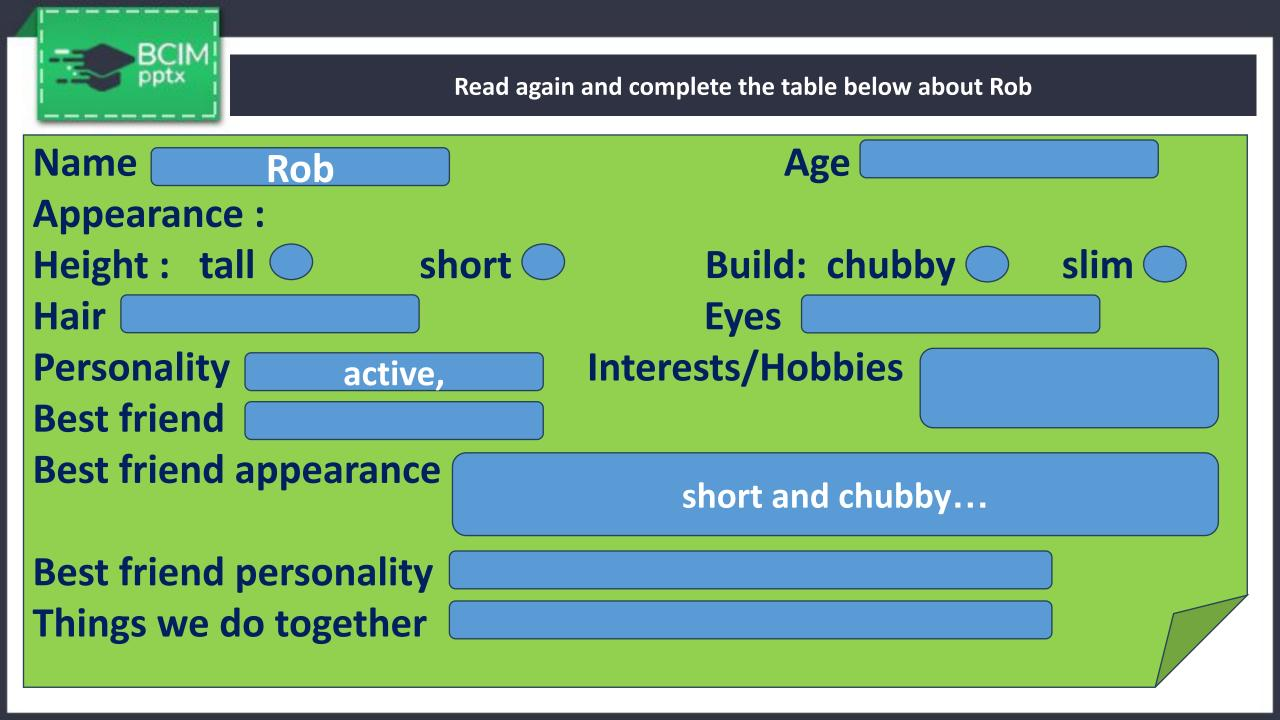
- I Marco's appearance and personality
- *who Marco is*
- What Rob and Marco do together



BCIM

Work with Student's Book

Student's Book (ex.3, p.17) B) Read again and complete the table below about Rob



BCIM pptx

Work in Workbook

Workbook (ex.1, p.15)

A) Write the opposites of the adjectives below



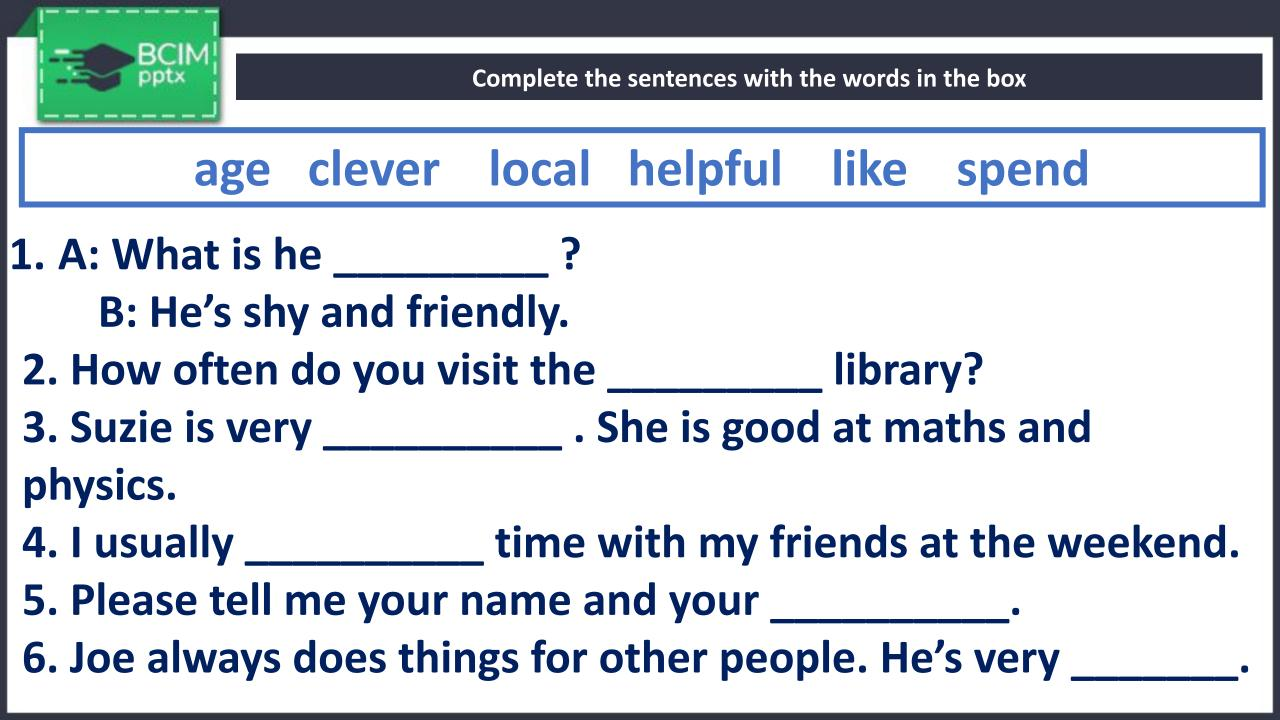


BCIM pptx

Work in Workbook

Workbook (ex.1, p.15)

B) Complete the sentences with the words in the box

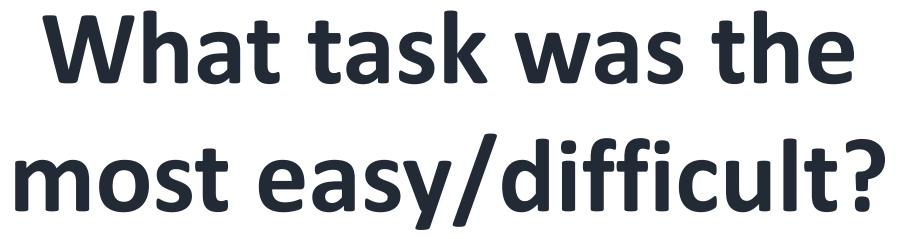


(to open **a**n interactive task, click on the orange rectangle)



Open an online interactive task

Ending of the lesson. Summarizing.





BCIM pptx

000



