# SCIENCE: INSECTS

• Animals: tiger, rhino, elephant, camel

 Pets: goldfish, guinea pig, rabbit, tortoise


· Birds: parrot, budgie, duck, hen




Insects: bee, fly



# **Types of insects**



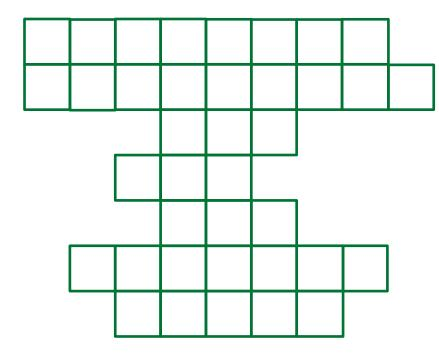
# What has the insect got?







### Do the crossword



#### **Across**:

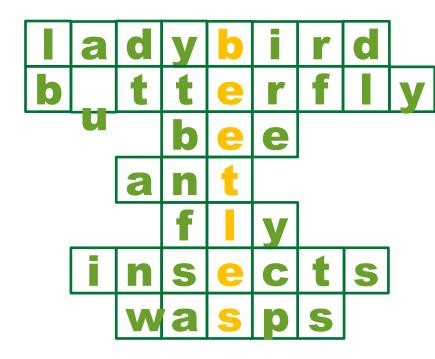
- 1. It has got red wings with black spots.
- 2. It has got four beautiful wings.
- 3. It makes honey.
- 4. It is very hard-working.
- 5. It can be different colours and flies even in our houses.
- 6. The type of animals that can fly and lay eggs.
- 7. They look like the bees.

**Down:** They live in May.





## Do the crossword



#### Across:

- 1. It has got red wings with black spots.
- 2. It has got four beautiful wings.
- 3. It makes honey.
- 4. It is very hard-working.
- 5. It can be different colours and flies even in our houses.
- 6. The type of animals that can fly and lay eggs.
- 7. They look like the bees.

**Down:** They live in May.





## **Answer the questions**

- 1. How many insects are there in the world?
- 2. Where do they live?
- 3. Why are insects important?
- 4. What can bees do?

- About 10 million types of insects.
- In our houses, near water, in fields, parks, gardens and forests.
- In they eat dead leaves and other waste. They are food for birds and other animals.
- 4. They make honey.



## Fill in the gaps:

There are about ... million types of insects in the world. These little creatures live in our ... and gardens. Some live near water, others live in fields, ... and forests. Some ... come out during the day while others come out at night. ... are really important. They keep our gardens clean because they ... dead leaves and other waste. They are also an important food for ... and other animals. Some insects, like bees even make

## Tell us about insects:

beetle They are They have They ... got... can... (colour).

grasshopp They are They live They ers in... can...

(colour).

# Your homework



Выберите два любых насекомых и сделайте их описание, как это указано на предыдущем слайде.

